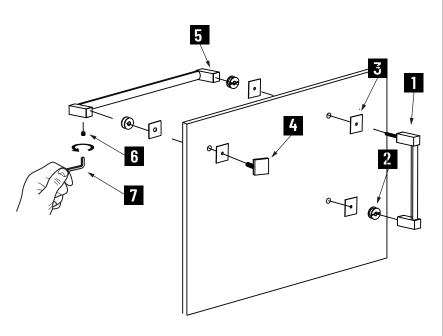
## KARTNERS BATHROOM ACCESSORIES +

## LISBON COLLECTION OFFSET SHOWER DOOR HANDLE

27770618/70824/71218/71224

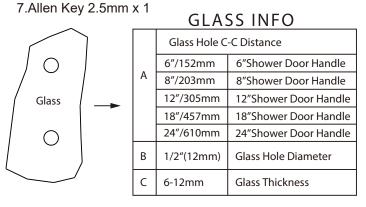


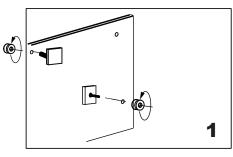
1.Vertical Handle 2.Fixing Bracket x 3 3.Clear Gasket x 4

4.End Cap x 2

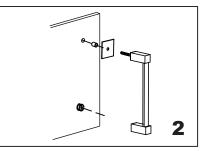
5. Horizontal Handle

6.Set Screw M5 x 2

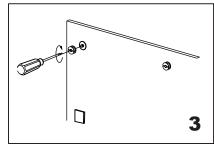




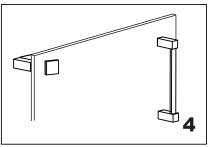
Separate the Vertical handle & Horizontal handle, two end caps & handles by loosing the set screw. Fix the 2 end caps onto glass and tighten them with fixing brackets.



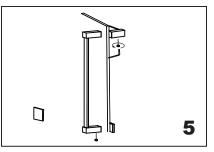
Install the Vertical handle (bolt) through the glass holes, fix the other post onto the bracket. make sure the clear gaskets are between handle&glass.



Screw in the fixing brackets into the Vertical handle bolt, tighten the brackets by screwdriver.



Install the horizontal handle onto the brackets.



Fix the set screws on the end caps,tighten it to avoid loose from fixing brackets.